

22-23 Climate Survey for Students

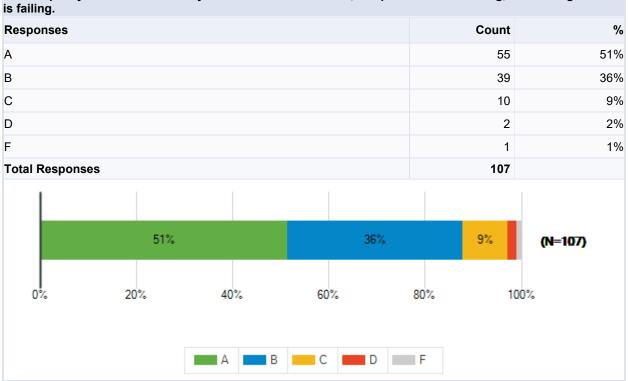
Survey Results

Morgan Elementary

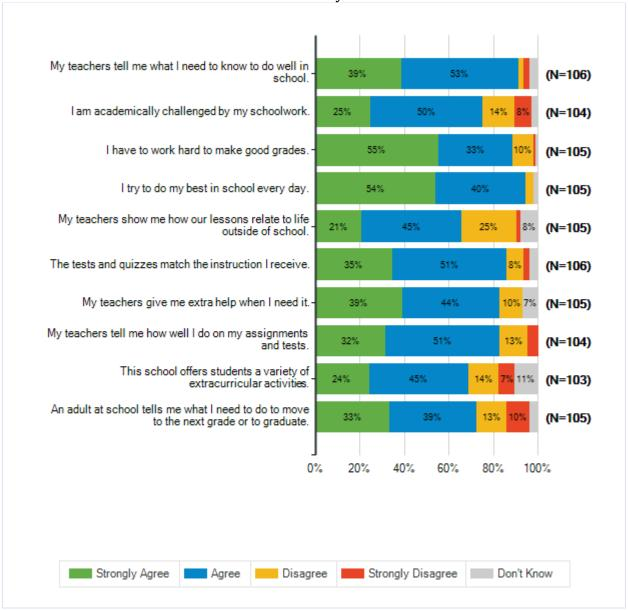
Lamar Consolidated ISD February 1 - March 21, 2023



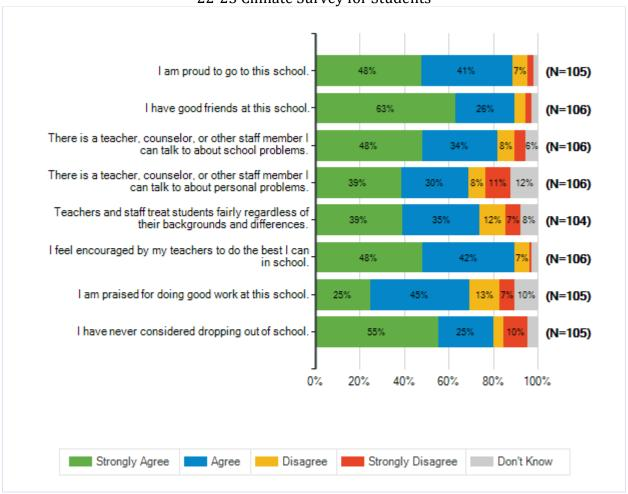
Students receive grades of A, B, C, D or F to report the quality of their work. What grade would you give the overall quality of the education at your school? On this scale, A represents outstanding, C is average and F is failing.



&r	bsp						
Нс	w strongly do you agree or d	lisagree wit	h each of th	e following sta	atements?		
		Strongly Agree	Agree	Disagree	Strongly Disagree	Don't Know	Total Responses
	My teachers tell me what I	41	56	2	3	4	
(a)	need to know to do well in school.	39%	53%	2%	3%	4%	106
	I am academically challenged	26	52	15	8	3	
(b)	by my schoolwork.	25%	50%	14%	8%	3%	104
	I have to work hard to make	58	35	10	1	1	
(c)	good grades.	55%	33%	10%	1%	1%	105
	I tru to do mu boat in cobool	57	42	4	0	2	
(d)	I try to do my best in school every day.	54%	40%	4%	0%	2%	105
	My teachers show me how	22	47	26	2	8	
(e)	our lessons relate to life outside of school.	21%	45%	25%	2%	8%	105
	The tests and quizzes match	37	54	8	3	4	
(f)	the instruction I receive.	35%	51%	8%	3%	4%	106
	My togehere give me eytre	41	46	11	0	7	
(g)	My teachers give me extra help when I need it.	39%	44%	10%	0%	7%	105
	My teachers tell me how well	33	53	13	5	0	
(h)	I do on my assignments and tests.	32%	51%	13%	5%	0%	104
	This school offers students a	25	46	14	7	11	
(i)	variety of extracurricular activities.	24%	45%	14%	7%	11%	103
	An adult at school tells me	35	41	14	11	4	
(j)	what I need to do to move to the next grade or to graduate.	33%	39%	13%	10%	4%	105



&n	bsp						
Но	w strongly do you agree or d	lisagree wit	h each of th	e following sta	atements?		
		Strongly Agree	Agree	Disagree	Strongly Disagree	Don't Know	Total Responses
	I am proud to go to this	50	43	7	3	2	
(a)	school.	48%	41%	7%	3%	2%	105
	I have good friends at this	67	28	5	3	3	
(b)	school.	63%	26%	5%	3%	3%	106
	There is a teacher, counselor,	51	36	8	5	6	
(c)	or other staff member I can talk to about school problems.	48%	34%	8%	5%	6%	106
	There is a teacher, counselor, or other staff member I can	41	32	8	12	13	
(d)	talk to about personal problems.	39%	30%	8%	11%	12%	106
	Teachers and staff treat students fairly regardless of	41	36	12	7	8	
(e)	their backgrounds and differences.	39%	35%	12%	7%	8%	104
	I feel encouraged by my	51	44	7	1	3	
(f)	teachers to do the best I can in school.	48%	42%	7%	1%	3%	106
	Lam praised for doing good	26	47	14	7	11	
(g)	I am praised for doing good work at this school.	25%	45%	13%	7%	10%	105
	I have never considered	58	26	5	11	5	
(h)	dropping out of school.	55%	25%	5%	10%	5%	105

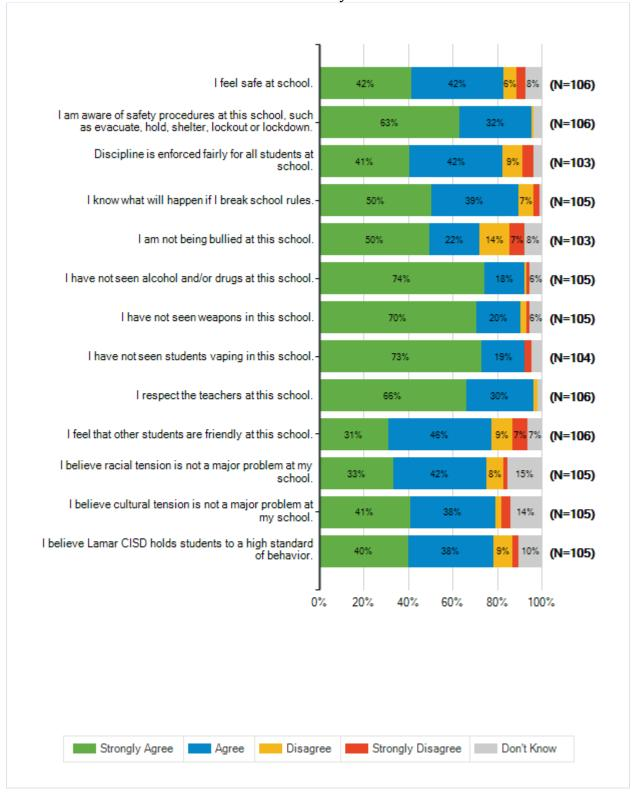


Н	ow strongly do you agree or d	lisagree wit	h each of the	following st	atements?		
	ow shoright do you agree of e	Strongly Agree	Agree	Disagree	Strongly Disagree	Don't Know	Total Response
	I receive support that	23	54	10	5	13	
a)	addresses my individual needs.	22%	51%	10%	5%	12%	105
	I receive the support I need to	41	49	8	1	7	
b)	prepare for the next grade level/life after high school.	39%	46%	8%	1%	7%	106
		38	56	7	1	3	
c)	My teacher(s) is/are available when needed.	36%	53%	7%	1%	3%	105
		26	49	12	12	7	
d)	I adapt to changes easily.	25%	46%	11%	11%	7%	106
		25	45	14	15	6	
e)	I handle frustrations well.	24%	43%	13%	14%	6%	105
	I can complete all my	27	49	17	4	7	
f)	assignments in a timely manner.	26%	47%	16%	4%	7%	104
	I receive support that addres	ses my indiv	idual needs	22%	51%	10% 12% ((N=105)
	I receive the support I ne grade le	ed to prepare evel/life after	for the next high school.	39%	46%	8% 7% ((N=106)
	My teacher(s) is/ar	e available w	hen needed	36%	53%	7%	(N=105)
	ı	adapt to cha	nges easily	25%	46%	11% 11% 7% ((N=106)
		l handle frust	rations well	24%	43%	13% 14% 6% ((N=105)
	I can complete all my assign	ments in a tim	nely manner	26%	47%	16% 7% ((N=104)
			0%	20% 4	40% 60%	80% 100%	
	Strongly Agree	Agree	Disagre	e Strong	gly Disagree	Don't Knov	v

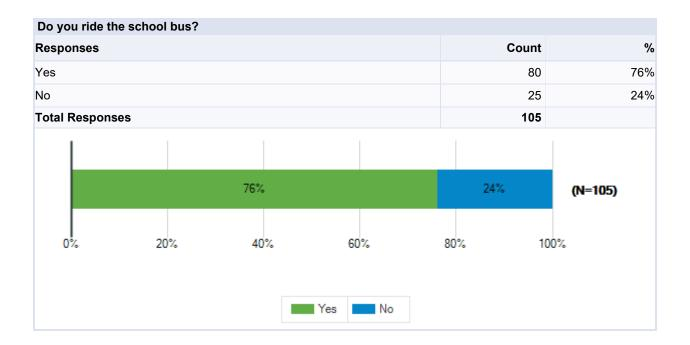
&r	bsp						
Н	ow strongly do you agree or d	lisagree with	each of the	following sta	tements?		
		Strongly Agree	Agree	Disagree	Strongly Disagree	Don't Know	Total Responses
	A principal, teacher, guidance counselor, or college &	0	0	0	0	0	
Ì	career facilitator has given me advice on how to apply for scholarships.	0%	0%	0%	0%	0%	0
	A principal, teacher, guidance counselor, or college & career facilitator has given	0	0	0	0	0	
(b)		0%	0%	0%	0%	0%	0
	A principal, teacher, guidance counselor, or college &	0	0	0	0	0	
(c)	career facilitator has explored post-high school career and education paths with me.	0%	0%	0%	0%	0%	0
	TI	here were n	o response	es to this qu	estion.		

	Strongly Agree	Agree	Disagree	Strongly Disagree	Don't Know	Total Responses
My parants/guardians ask ma	73	23	7	1	1	
about my day at school.	70%	22%	7%	1%	1%	105
My parents/guardians	30	44	20	5	7	
participate in school activities with me.	28%	42%	19%	5%	7%	106
My parents/guardians	38	41	5	7	15	
	36%	39%	5%	7%	14%	106
My parents/guardians or	52	37	6	6	4	
me with my homework if I	50%	35%	6%	6%	4%	105
	•				· ·	,
						N=105)
my parentarguardrane parti-	orpato in con	with me.	28%	42%	19% 7% (N=106)
My parents/guardians comm about l	unicate with how I am doir	my teachers ng in school.	36%	39%	7% 14% (N=106)
			50%	359	6%6% (N=105)
				T		
		J				
	My parents/guardians participate in school activities with me. My parents/guardians communicate with my teachers about how I am doing in school. My parents/guardians or other family members help me with my homework if I ask. My parents/guardians ask mo My parents/guardians parti My parents/guardians comm about I My parents/guardians or other	My parents/guardians ask me about my day at school. My parents/guardians participate in school activities with me. My parents/guardians communicate with my teachers about how I am doing in school. My parents/guardians or other family members help me with my homework if I ask. My parents/guardians ask me about my day and make the m	My parents/guardians ask me about my day at school. My parents/guardians participate in school activities with me. My parents/guardians communicate with my teachers about how I am doing in school. My parents/guardians or other family members help me with my homework if I ask. My parents/guardians ask me about my day at school. My parents/guardians ask me about my day at school.	My parents/guardians ask me about my day at school. My parents/guardians participate in school activities with me. My parents/guardians communicate with my teachers about how I am doing in school. My parents/guardians or other family members help me with my homework if I My parents/guardians ask me about my day at school. My parents/guardians ask me about my day at school. My parents/guardians participate in school activities with me. My parents/guardians communicate with my teachers about how I am doing in school. My parents/guardians or other family members help me	My parents/guardians ask me about my day at school. My parents/guardians participate in school activities with me. My parents/guardians participate in school activities with my teachers about how I am doing in school. My parents/guardians or other family members help me with my homework if I My parents/guardians participate in school activities with me. My parents/guardians participate in school activities with me. My parents/guardians communicate with my teachers about how I am doing in school. My parents/guardians communicate with my teachers about how I am doing in school. My parents/guardians or other family members help me	My parents/guardians ask me about my day at school. To% 22% 7% 1% 1% 1% My parents/guardians participate in school activities with me. My parents/guardians communicate with my teachers about how I am doing in school. My parents/guardians or other family members help me with my homework if I about how I am doing in school. My parents/guardians ask me about my day at school. My parents/guardians ask me about my day at school. My parents/guardians ask me about my day at school. My parents/guardians communicate with my teachers about how I am doing in school. My parents/guardians communicate with my teachers about how I am doing in school.

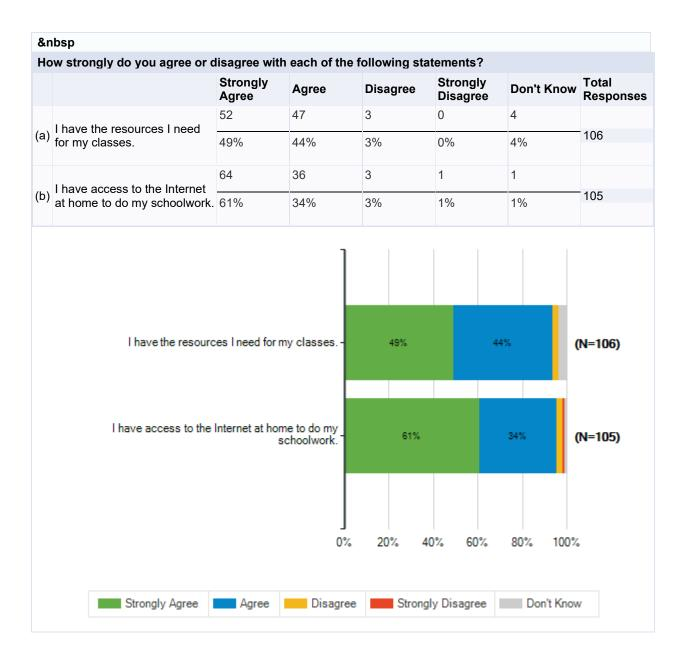
	bsp	ioooroo witi	h aaab af th	o following of	otomonto?		
но	w strongly do you agree or di	Strongly Agree	Agree	Disagree	Strongly Disagree	Don't Know	Total Responses
		44	44	6	4	8	
(a)	I feel safe at school.	42%	42%	6%	4%	8%	106
	I am aware of safety procedures at this school,	67	34	1	0	4	
(b)	such as evacuate, hold, shelter, lockout or lockdown.	63%	32%	1%	0%	4%	106
	<u></u>	42	43	9	5	4	
(c)	Discipline is enforced fairly for all students at school.	41%	42%	9%	5%	4%	103
	I know what will be poon if I	53	41	7	3	1	
(d)	I know what will happen if I break school rules.	50%	39%	7%	3%	1%	105
	I am not being bullied at this	51	23	14	7	8	
(e)	school.	50%	22%	14%	7%	8%	103
	I have not seen alcohol	78	19	1	1	6	
(f)	and/or drugs at this school.	74%	18%	1%	1%	6%	105
	I have not seen weapons in	74	21	3	1	6	
(g)	this school.	70%	20%	3%	1%	6%	105
	I have not seen students	76	20	0	3	5	
(h)	vaping in this school.	73%	19%	0%	3%	5%	104
	I respect the teachers at this	70	32	2	0	2	
(i)	school.	66%	30%	2%	0%	2%	106
		33	49	10	7	7	
(j)	I feel that other students are friendly at this school.	31%	46%	9%	7%	7%	106
	I believe racial tension is not	35	44	8	2	16	
(k)	a major problem at my school.	33%	42%	8%	2%	15%	105
	I believe cultural tension is	43	40	3	4	15	
(I)	not a major problem at my school.	41%	38%	3%	4%	14%	105
	I believe Lamar CISD holds	42	40	9	3	11	
(m)	students to a high standard of behavior.	40%	38%	9%	3%	10%	105

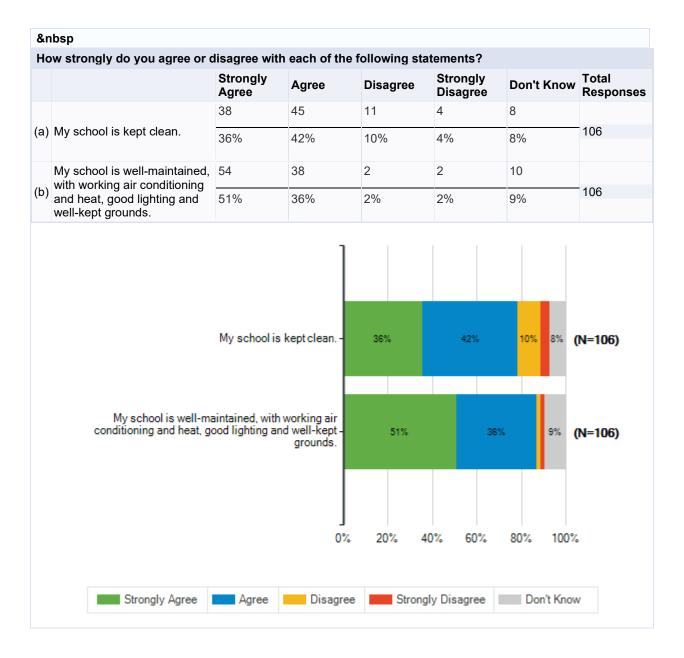


	llying						
		Strongly Agree	Agree	Disagree	Strongly Disagree	Don't Know	Total Response
	If I tell a teacher or other adult that someone is bullying me,	47	31	10	0	17	
a)	that person will do something to help.	45%	30%	10%	0%	16%	105
	Students here make it clear	37	28	16	9	15	
)	that bullying is not tolerated.	35%	27%	15%	9%	14%	105
	Tanahara hara mada it alaar	58	33	3	1	9	
c)	Teachers here make it clear that bullying is not tolerated.	56%	32%	3%	1%	9%	104
	Students here make it	t clear that bu	llying is not tolerated.	35%	27% 15	% 9% 14% ((N=105)
			tolerated.		27.0		(N=103)
	Teachers here make i	t clear that bu	Illying is not tolerated.	56%	3.	2% 9% ((N=104)
			J				
			0%	20% 4	10% 60%	80% 100%	



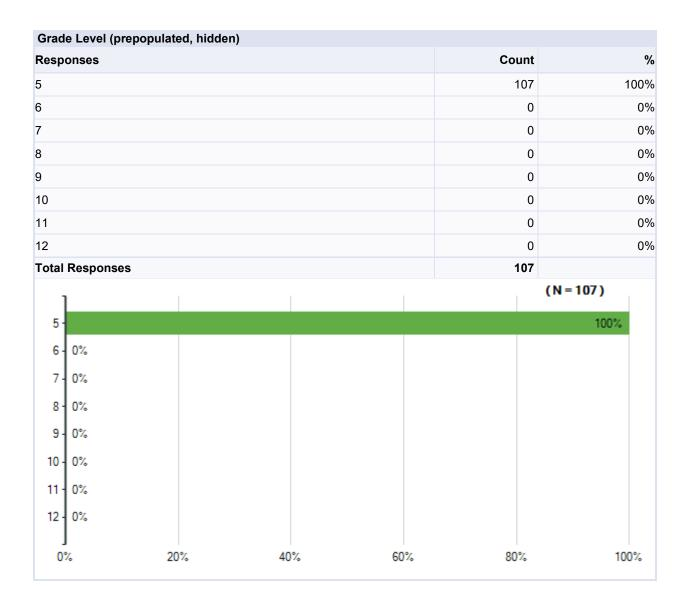
&n	ıbsp						
Но	ow strongly do you agree or o	_	h each of the	e following sta			
		Strongly Agree	Agree	Disagree	Strongly Disagree	Don't Know	Total Responses
	I feel safe when I am on my	23	38	10	6	2	
a)	school bus.	29%	48%	13%	8%	3%	79
	I feel safe while waiting at the	28	37	2	4	8	
b)	school bus stop.	35%	47%	3%	5%	10%	79
	NA	25	32	10	8	3	
c)	My school bus runs on time most days.	32%	41%	13%	10%	4%	78
	l feel safe while waiti	ng at the scho	ool bus stop	35%	47%	10% (N=79)
	My school bu	s runs on time	e most days	32%	41%	13% 10% (N=78)
			0%	s 20% 4	40% 60%	80% 100%	
	Strongly Agree	Agree	Disagre	e Strong	gly Disagree	Don't Know	V

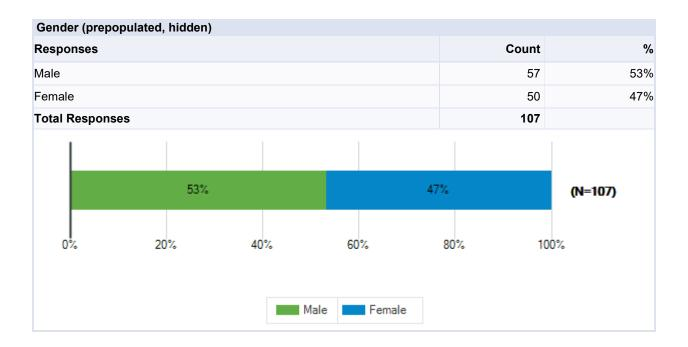


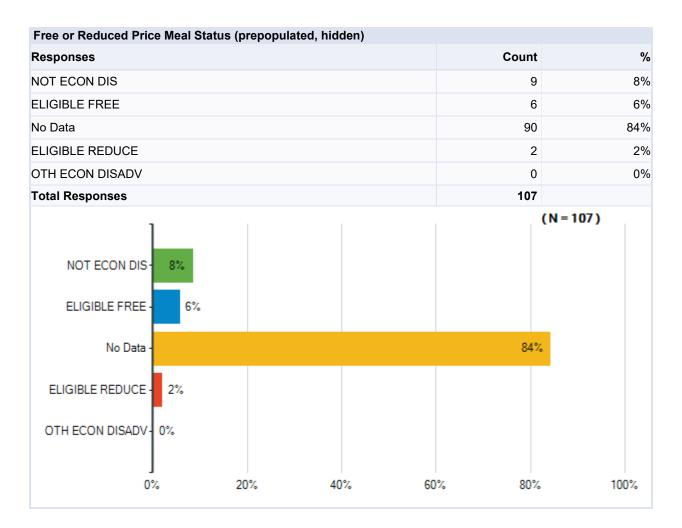


Overall Perceptions of Equity Thinking about Lamar CISD, how strongly do you agree or disagree with each of the following statements? Strongly Strongly **Total** Agree Disagree **Don't Know** Agree Disagree Responses 2 2 49 36 16 All students have equitable 105 (a) access and opportunity to 47% 2% 2% 34% 15% succeed. 2 38 36 0 27 The district distributes (b) resources equitably to all 103 37% 35% 2% 0% 26% schools in the district. The campus equitably 35 36 3 2 26 represents students and (c) families of diverse 102 34% 35% 3% 2% 25% backgrounds. 24 29 6 0 46 (d) Curriculum materials are culturally diverse. 105 23% 28% 6% 0% 44% All students have equitable access and opportunity to 47% 34% 15% (N=105)succeed. The district distributes resources equitably to all 37% 35% 26% (N=103)schools in the district. The campus equitably represents students and families 35% 25% (N=102)of diverse backgrounds. Curriculum materials are culturally diverse. 44% (N=105) 0% 20% 40% 60% 80% 100% Strongly Agree Disagree Strongly Disagree Don't Know Agree

Culture and Climate Thinking about your school, how strongly do you agree or disagree with each of the following statements? Strongly Strongly Agree Disagree **Don't Know** Agree Disagree Responses 61 28 0 1 15 School leaders and staff at (a) my school are welcoming to 105 58% 27% 1% 0% 14% families of all cultures. School leaders and staff at 31 2 0 53 19 my school are welcoming to 105 families of all economic 50% 30% 2% 0% 18% backgrounds. School leaders and staff at 61 32 2 0 10 my school are welcoming to (c) families of all 105 58% 30% 2% 0% 10% races/ethnicities. 61 28 0 15 1 School leaders and staff at (d) my school are welcoming to 105 58% 27% 1% 0% 14% families of all religions. School leaders and staff at 59 29 0 0 17 my school are welcoming to 105 families who speak 56% 28% 0% 0% 16% languages other than English. School leaders and staff at my school are welcoming to 58% 27% 14% (N=105)families of all cultures. School leaders and staff at my school are welcoming to 50% 18% (N=105)families of all economic backgrounds. School leaders and staff at my school are welcoming to 58% 30% 10% (N=105)families of all races/ethnicities. School leaders and staff at my school are welcoming to 58% 27% 14% (N=105)families of all religions. School leaders and staff at my school are welcoming to 56% 28% 16% (N=105)families who speak languages other than English. 0% 20% 40% 60% 80% 100% Strongly Agree Agree Disagree Strongly Disagree Don't Know



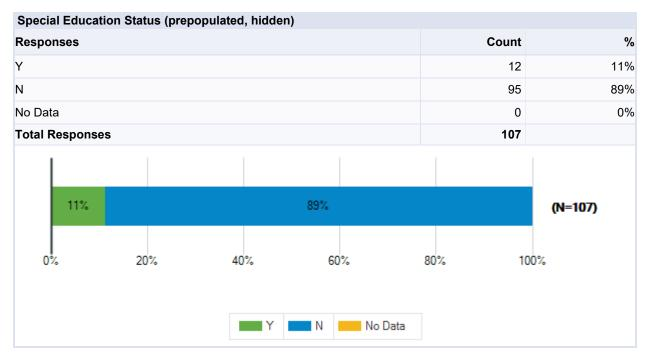


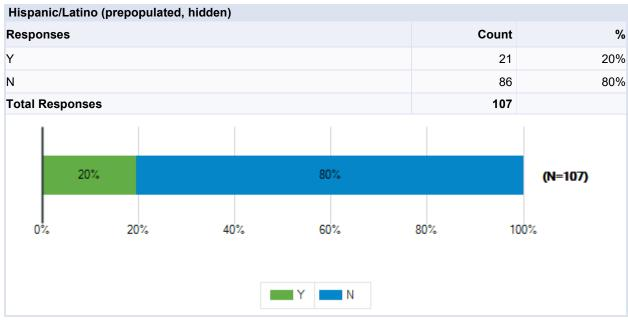


Language Spoken at Home(prepopulated, hidden) Responses	Count	%
AFRIKAANS	1	1%
AKAN	0	0%
ALBANIAN, TOSK	0	0%
AMHARIC	0	0%
ARABIC	0	0%
BALINESE	0	0%
BENGALI	0	0%
BOSNIAN	0	0%
BURMESE	0	0%
CAMBODIAN	0	0%
CANTONESE	0	0%
CEBUANO	0	0%
CHAOCHOW/TEOCHIU	0	0%
CHINESE	0	0%
CROATIAN	0	0%
CROW	0	0%
CZECH	0	0%
EFIK	0	0%
ENGLISH	93	87%
ESKIMO	0	0%
ESTONIAN	0	0%
ETHIOPIC	0	0%
EWE	0	0%
FARSI	0	0%
FINNISH	0	0%
FRENCH	2	2%
FUKIEN/HOKKIEN	0	0%
GERMAN	0	0%
GUJARATI	0	0%
HAINANESE	0	0%
HAITIAN-CREOLE	0	0%
HAKKA	0	0%
HAUSA	0	0%
HEBREW	0	0%
HINDI	0	0%
HUNGARIAN	0	0%
IBO/IGBO	1	1%

22 23 diffiate but vey for beaucites		
INDONESIAN	0	0%
ITALIAN	0	0%
JAPANESE	0	0%
KACHE	0	0%
KONKANI	0	0%
KOREAN	0	0%
KRIO	0	0%
KURDISH	0	0%
LAOTIAN	0	0%
LINGALA	0	0%
LITHUANIAN	0	0%
LUGANDA	0	0%
MALAY	0	0%
MALAYALAM	0	0%
MANDARIN	0	0%
MANDE	0	0%
MARATHI	1	1%
NATIVE AMERICAN LANGUAGES	0	0%
NEPALI	0	0%
NORWEGIAN	0	0%
No Data	0	0%
ORIYA	0	0%
OTHER LANGUAGES	0	0%
PANJABI	0	0%
PASHTO	0	0%
PILIPINO	0	0%
POLISH	0	0%
PORTUGUESE	0	0%
RUSSIAN	0	0%
SAMOAN	0	0%
SERBIAN	0	0%
SHANGHAI	0	0%
SHONA	0	0%
SIKKIMESE	0	0%
SINDHI	0	0%
SINHALESE	0	0%
SOMALI	0	0%
SOTHO	0	0%
SPANISH	9	8%
SWAHILI	0	0%
SWEDISH	0	0%

TAIWANESE/FORMOSAN/MIN NAN	0	0%
TAMIL	0	0%
TELUGU	0	0%
THAI	0	0%
TIBETAN	0	0%
TIGRINYA	0	0%
TIWA	0	0%
TURKISH	0	0%
UKRAINIAN	0	0%
URDU	0	0%
VIETNAMESE	0	0%
YORUBA	0	0%
Total Responses	107	





Race/Ethnicity (prepopulated, hidden)			
Responses		Count	%
White		82	77%
Asian		3	3%
American Indian or Alaskan Native		2	2%
Black or African American		19	18%
Native Hawaiian or Other Pacific Islander		1	1%
Total Responses		107	
Asian - 35 American Indian or Alaskan Native - 25 Black or African American - 1%		77%	
J 0%	20% 40%	60%	80% 100%

